






After The Crash

Your crash report really does count.

SENIOR TROOPER WALT REEL



After the Crash

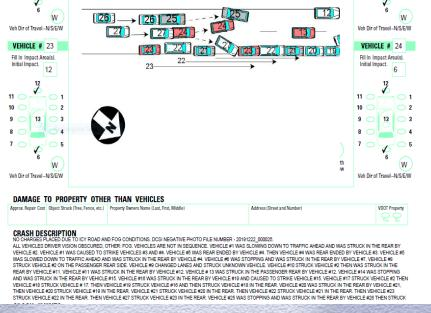


Your crash report really does count.


97 Pages



75 Vehicles



Properly Documentation



Safe System Approach


- Safe Drivers
- Safe Roads
- Safe Vehicles
- Safe Speeds
- Post CrashCare



Good Data In - Good Data Out

- It begins with the investigating officer
- Accuracy in reporting
- Timely reporting crashes
- Supervision review
- Returned report & corrections.


FR-300 TREDS REPORT



GPS Coordinates



Route Location



Route Location


Good Data In

- County and Town
- Route # or Street Name
- Street Name (closest address) 1312 Main Str.
- GPS Coordinates

Good Data Out

- Crash Data Rprt. & Maps
- Interactive Crash Reports
- Jurisdiction Crash Maps
- High Crash Locations
- Dept. Crash Maps

Help File



Help File

Self-Help Resources

If you can't find the answer you want here, contact treds.saveslives@dmv.virginia.gov for assistance.

How-To Guides

- TREDS/ReportBeam User Guide
- TREDS/ReportBeam Department Administrator User Guide
- UPDATED 8/2019 TREDS DUI Data Entry Training Manual
- TREDS Click It or Ticket Data Entry Training Manual
- TREDS Motorcycle Safety Training Manual

Reference Materials

- Police Crash Report Manual
- Crash report status descriptions
- Glossary of motor vehicle crash terms

Popular Topics

- Recording distracted-driver crashes
- Reporting crashes involving towed vehicles and trailers
- Recording hit-and-run crashes
- Reporting crashes involving bicycles
- Reporting crashes involving parked vehicles and trailers
- Creating crash reports for TNC (Lyft and Uber) vehicles
- Recording speed-related crashes
- Entering secondary crash information

Documentation for New and Updated TREDS Features

- Choosing a personal identification number (PIN) for your account
- Selecting a security question for your TREDS account
- Changing your TREDS/ReportBeam password
- Getting a new TREDS password if you've forgotten your old one

Topics About Revising Crash Reports

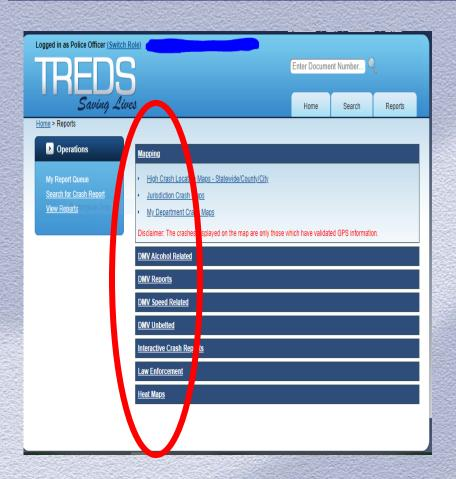
- Revising crash reports after year-end closeout
- Revising crash reports in ReportBeam FAQs
- Revising crash reports in ReportBeam quick guide
- Revising crash reports in ReportBeam expanded guide
- Revising crash diagrams in ReportBeam
- Adding a CMV page while revising a crash report
- Removing a CMV page from a crash report

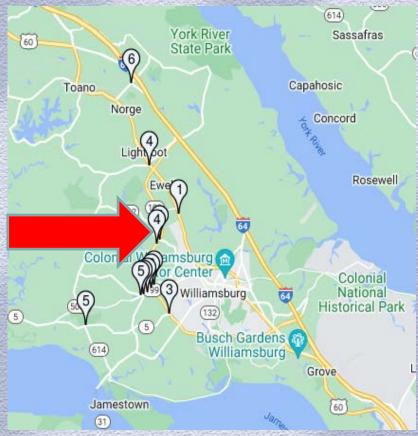
Crash Data Report and Maps Documentation

- Viewing Interactive Crash Reports in TREDS
- Viewing Jurisdiction Crash Maps in TREDS
- Viewing High Crash Location Maps in TREDS
- Viewing My Department Crash Maps in TREDS




Interactive Maps

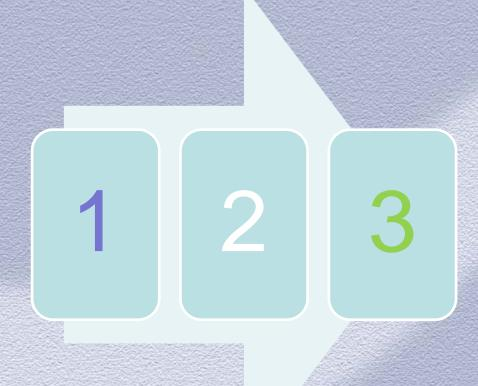




Order of Vehicles




Order of Vehicles



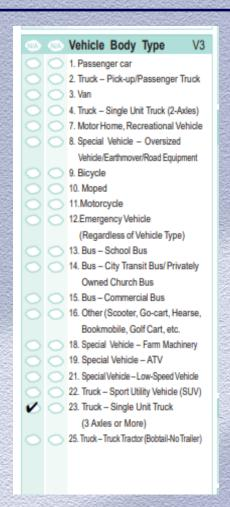
- Vehicle #1 is At Fault
- Parked, Hit & Run, Bicycles. Should be last vehicle on report.
- Bicycle rider is a
 Driver vs Walking is a

 Pedestrian
- If on: Skates, Sled, Wheelchair, Horse are a Pedestrian

Commercial Vehicles




Commercial Vehicles





Commercial Vehicles



- Correctly ID if your vehicle is a CMV
- Add page
 Commercial MV
 Section
- Insure that the carrier information is documented
- Investigating Officer responsibility



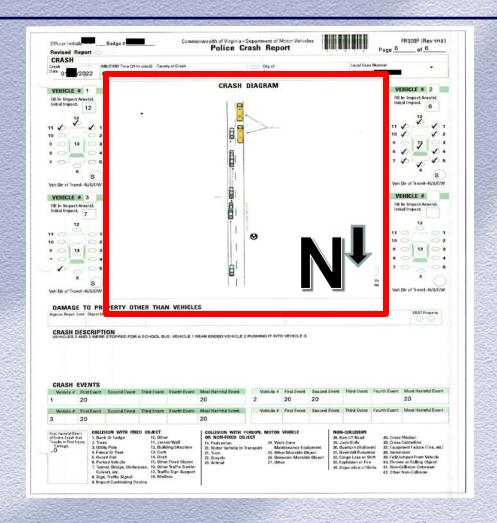
Commercial Vehicle

Example Scenarios: Commercial Motor Vehicle (Page E) Required

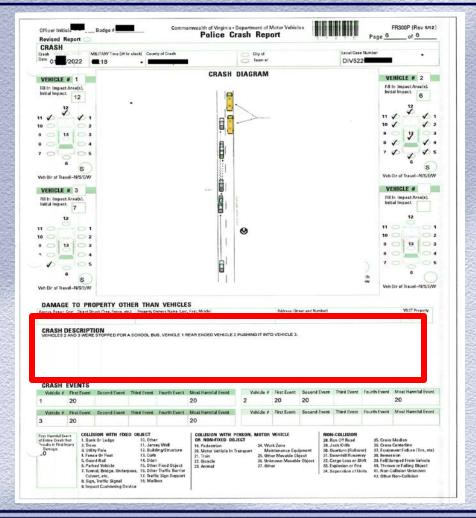
		THE VE	HICLE		TH	E CRASH RESUL	LTED IN	CRASH REPORT		
٧	'ehicle	Vehicle Use	Commercial Use / Government Owned	Weight >10,000 (GVWR)	ANY Fatality	ANY Person Injured AND Transported from Scene	ANY Vehicle Disabled AND Towed due to Damages	Requires Commercial Page (Page E)	Why Page E is NOT Required (If <u>ANY</u> vehicle/person in the crash meets the criterial listed)	
VD/4	P	Rental truck transporting personal goods	Υ	Y	Y	Y	Y	Yes	Weight > 10,000 lbs. Fatality Injury AND Transported from Scene	
		School bus (seats 9 or more people) that transports students to/from school	Y	N/A	N	Y	N	Yes	Weight requirement N/A Seats 9 or more Injury AND transported from Scene	
Truck		Farmer hauling produce to/from market	Y	Y	Υ	N	N	Yes	Weight > 10,000 Fatality	
Truck	tractor	Private weekend use to pull a boat to a lake*	Y	Y	N	Y	Y	Yes	Weight > 10,000 lbs.	

Van/Bus (seats 9 people)	Airport / hotel shuttle	Y	Y	N	Y	Y	Yes	Weight > 10,000 lbs. Seats 9 or more Injury AND Transported from Scene Disabled AND Towed due to Damages
Government vehicle	VDOT Road Maintenance	Y	Y	N	N	Y	Yes	Weight > 10,000 lbs. (Total Combined Weight Rating if pulling Trailer) Disabled AND Towed due to Damages
ngular Snip Limousine (seats 9 people)	Carrying passengers	Y	N/A	N	Y	N	Yes	Weight Requirement N/A Seats 9 or more Injury AND Transported from Scene
Truck pulling trailer	Individual owner hauling goods of a business for a fee	Y	Y	N	N	Y	Yes	Weight > 10,000 lbs. (Total Combined Weight Rating) Disabled AND Towed due to Damages
Rental Motor Home	Recreational vehicle	Y	Y	N	N	Y	Yes	Weight > 10,000 lbs. Disabled AND Towed due to Damages
Hauling hazardous material required to be placarded		Y	N	N	Y	N	Yes	Does not meet weight requirement but is required to be placarded Injury AND Transported from Scene

Diagram



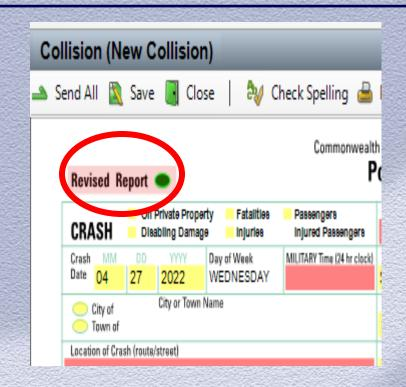
Crash Description

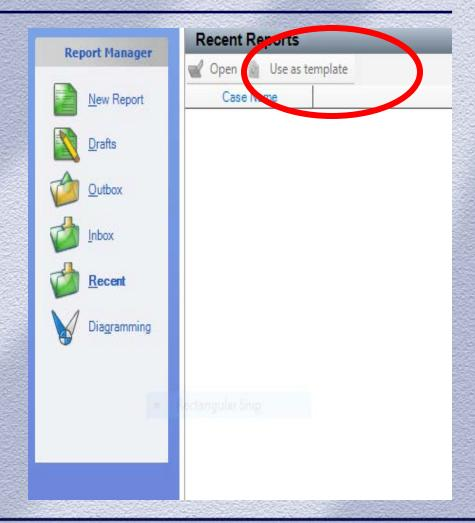


Revised Report

Revised Repo	ort O				Commo	nwealth Po	of Virginia • I olice Ci	Department of Mo rash Repor	tor Vehicles 1			Page.	FR300F	O (Rev 1/12)
CRASH							GPS Lat.	. 4 5 5	1 9	O GPS Long	5	8	7 1	7 0 0
Crash MM	00 .		of Week	MILIT	TARY Time (24)		County of Crash			Official DR	AV Use			
Friday Sity of Sity of Town Name							Northampt Landmarks at S			220				
Location of Cresh (route/street)							Railroad Crossi	ng ID no. (if within 150	ft.)	Local Cas	e Number			
At Intersection		25 4		N	S E	w	Location of Cra	sh (route/street)			ker Number		Number o	of Vehicles
At Intersection	on With or _	-	HICLE		/	of B	AYFORD ROAL	0		/EHICLE	# 2		3	
DRIVER					Driver Fled	Scene	0	DRIVER				Driver	Fled Scene	
Driver's Name (Las	t. First. Midd	lle)					Gender	Driver's Name (La	st, First, Middle)					Gender
							6 0							(B) (C)
Address (Street and								PO BO						
City					State	ZIP		City				State	ZIP	
					VA		80735					VA	2335	500138
Birth	- 1	Drivers Licen	se Number		State	DI.	CDL	Birth	Drivers	License Numb	BF .		tate DL	CDL
Date	YY.				VA			Date	YY		of Door	VA	Time C	MS Transport
Safety Equip. Used	Air B	ag Ejected		eath	Injury 4		S Transport	Safety Equip. Uses	d Air Bag Eje		of Death	2 Inju		/ Co
3 Summons		1 nses Charge	d to Driver		YYY 4		•	Summons	Offenses Chr	rged to Driver		2	,	
Issued As Result of Crash	3	nuos Crierge	o to univer					Issued As Result of Crash	2					
VEHICLE								VEHICLE						
Vehicle Owner's N	ame (Last F	irst. Middle)				Same as D	river 🗸		Name (Last, First, M	iddle)			Same as D	river 🗸
							-							•
Address (Street en	d Number)							Address (Street as	nd Number)					
City			State ZIP					City				State	ZIP	-0
					VA	2341			Vehicle Make	Vehicle Mo		VA	Disabled 0	
Vehicle Year	FORD		/ehicle Mod	el		bled CM	Towed	Vehicle Year	TOYOTA	venicle Moi	701		Visabled C	O S
Vehicle Plate Numi			-	Stat			Repair Cost	Vehicle Plate Num		1	_	State	Approxima	te Repair Cost
				VA								VA	15000	
VIN							versize	VIN						Oversize Cargo Spill
							argo Spill		e Company (not age					Override
Name of Insurance		not agent)					verride nderride	UNKNOWN						Underride
Speed Before Crash	Speed L	imit Maximu	ım Safe Spee	d Under	ALL Passenge	ers Age Cou	int Over	Speed Before Crash	Speed Limit Ma	ximum Safe Spee	d Under	ALL Passer	gers Age Cou	Over O
55	55	5	5	8 0	8-17 O	18-21 0	21 O	0				8-17	3 18-21 C	21 0
PASSENG	ER (on	ly if inju	red or	killed)					ER (only if i		killed)			
Name of Injured	(Last, First,	Middle)			EMS Transp			Name of Injured	(Last, First, Middle)				Transport Di	
	0.1.		Let	- t	000		00 77	Descriptions	Safety Air	bag Ejected	Industry Trees.	Birthd	N CO	Gender
Position In/On Vehicle	Safety Equip Used	Airbag	Ejected	injury Type	Birthdate		Gender	Position In/On 3 Vehicle	Equip 3 1	1	2	birthe		■ © ✓
					EMS Transp		e of Death		(Last, First, Middle)		_	EMS	Transport Da	
Name of Injured	(Cost, First,	rviiddle)			EMS Transp		DO YY	Name or injured	(Lead, First, Wilddle)				N N	2022
Position	Safety	Airbag	Ejected	Injury Type	Birthdate		Gender	Position	Safety Air	bag Ejected		Birthd		Gender
In/On Vehicle	Safety Equip Used							In/On 4 Vehicle	Equip 3 3	1	1		Y.	(B) V
Name of Injured		Middle)			EMS Transp		e of Death		(Last, First, Middle)				Transport Di	
														1/2022
Position In/On Vehicle	Safety Equip Used	Airbag	Ejected	Injury Type	Birthdate		Gender (Position In/On 6 Vehicle	Safety Air Equip 3 3	bag Ejected 1	1		ate	Gender
Codes	POSI	TION IN/OF	VEHICLE		Y EQUIPMI	ENT USE			EJECTED FRO		INJURY	TYPE		
0	1. 2-6.	Driver Passenger		1. Lap	Belt Only oulder Belt C	into	1. Deploy 2. Not De	red – Front	1. Not Ejecte 2. Partially Ej		1. Dead 2. Serio	us Injury		
	7.	Cargo Area	n	3. Lap	and Should	er Belt	3. Unava	lable/Not Applicable	3. Totally Ejec	ted	3. Mino	/Possible	Injury	
1 2 8	8.	Riding/Han On Outside	nging	5, Hel	ld Restraint		4. Keyed 5. Unknow	Off	SUMMONS I	SSUED AS		parent Inj jury (drive		
, 4 5 6 8	9-98.	All Other		6, Oth	er		6. Deploy	ed - Side	A RESULT O	CRASH		,, ,	, ,	
7		Passenger	's		oster Seat Restraint Us	and .	7. Deploy	red - Other (Knee,	1. Yes 2. No					
8					Applica ble			red - Combination	3. Pending		1			
Investigating Officer				Badge/Cod				t Name and Code		Reviewing Offi	cer		Report File D	Date
									_					
investigating officer						VII	RGINIA S'	TATE POLICE					/20	022

Revised Report





Importance of traffic crash data

- Federal Highway Safety Funding
- ID problems development resolutions
- Create and implement safety programs
- Education and awareness initiatives
- Management & legislation decisions
- Enforcement efforts
- Engineering & construction improvements
- Innovative approaches for Hwy.safety

Your crash report really does count

